

TEST PROCEDURE



PREPARATION OF STANDARD FRESHWATER


- VOLUMETRIC FLASK (1 LITER)
- VIALS WITH SOLUTIONS OF CONCENTRATED SALTS
- DISTILLED (or deionized) WATER





POUR THE 5 VIALS WITH CONCENTRATED SALT SOLUTIONS IN \pm 800 ML DISTILLED WATER, IN THE 1 LITER VOLUMETRIC FLASK






- FILL THE FLASK TO THE 1 LITER MARK
- AERATE FOR AT LEAST 15 MINUTES



HATCHING OF OSTRACOD CYSTS

OPEN A TUBE WITH CYSTS AND FILL IT WITH 1 ML STANSTARD FRESHWATER


STOPPER THE TUBE AND SHAKE IT



HATCHING OF OSTRACOD CYSTS

PUT 8 ML STANDARD FRESHWATER INTO THE PETRI DISH

EMPTY THE CONTENTS OF THE VIAL WITH CYSTS INTO THE PETRI DISH



TO SECURE THE COMPLETE
TRANSFER OF THE CYSTS,
THE VIAL SHOULD BE RINSED
TWICE WITH 1 ML STANDARD
FRESHWATER





INCUBATION OF THE CYSTS

INCUBATE THE PETRI DISH
FOR 52 HOURS AT 25 °C
UNDER CONTINOUS ILLUMINATION
OF MIN. 3 000 – 4 000 LUX



4h PRE-FEEDING
OF THE TEST ORGANISMS

TAKE ONE VIAL
WITH SPIRULINA POWDER AND
FILL IT WITH STANDARD
FRESHWATER




SHAKE THE VIAL WITH THE
SPIRULINA SUSPENSION,
POUR IT IN THE PETRI DISH
WITH THE OSTRACODS AND
SWIRL THE PETRI DISH GENTLY



LENGTH MEASUREMENT OF FRESHLY HATCHED OSTRACODS


PICK UP 10 OSTRACODS FROM THE HATCHING PETRI DISH WITH A GLASS MICROPIPETTE



TRANSFER THEM INTO
ONE CUP OF THE
MULTIWELL FOR "LENGTH
MEASUREMENT"




ADD ONE DROP OF LUGOL FIXATIVE
TO THE CUP WITH THE OSTRACODS
AND WAIT UNTIL THE ORGANISMS ARE
COMPLETELY IMMOBILE

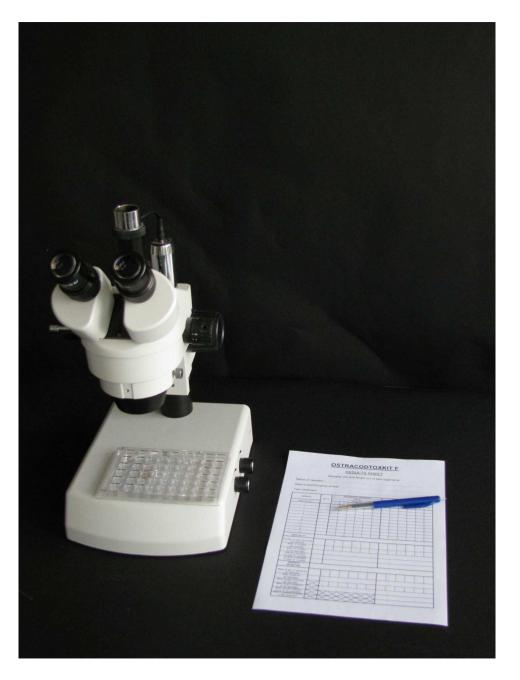


13

POSITION THE MICROMETER SLIP IN THE CENTRE OF VISUAL FIELD OF THE DISSECTION MICROSCOPE



PUT THE MULTIWELL FOR LENGTH MEASUREMENT ON THE STAGE OF THE DISSECTION MICROSCOPE, AND MEASURE THE LENGTH OF THE ORGANISMS



SCORE THE LENGTH RESULTS ON THE "RESULTS SHEET" (IN COLUMN DAY 0)

N.B. THE SMALLEST DIVISIONS OF THE MICROMETER LINES ARE 50 μm FRESHLY HATCHED OSTRACODS HAVE A LENGTH OF ABOUT 200 μm





PREPARATION OF THE ALGAL FOOD SUSPENSION

TAKE ONE TUBE WITH ALGAL BEADS AND POUR OUT THE STORAGE MEDIUM





17





18

SHAKE THE TUBE ON A VORTEX UNTIL THE MATRIX SURROUNDING THE ALGAE HAS FULLY DISSOLVED AND THE MICROALGAE ARE TOTALLY SET FREE





CENTRIFUGE THE TUBE FOR 10 MINUTES AT 3000 RPM IN A CONVENTIONAL LAB CENTRIFUGE









21

- ADD 10 ML DISTILLED WATER TO THE TUBE
- CAP AND SHAKE THE TUBE TO RESUSPEND THE ALGAE





22

CENTRIFUGE THE TUBE AGAIN AT 3000 RPM FOR 10 MINUTES

AND DECANT THE SUPERNATANT





23

- TRANSFER THE ALGAL PELLET TO A 25 ML VOLUMETRIC FLASK
- ADD STANDARD FRESHWATER TO THE 25 ML MARK
- SHAKE TO OBTAIN A HOMOGENOUS ALGAL SUSPENSION



ADDITION OF SEDIMENT, ALGAL FOOD AND OSTRACODS TO THE TEST PLATE

ADD 2 ML OF STANDARD FRESHWATER
INTO EACH WELL OF A MULTIWELL TEST
PLATE






REFERENCE SEDIMENT TEST PLATE

ADD 2 SPOONS OF 500 μI EACH OF SEDIMENT INTO EACH WELL





TEST SEDIMENT TEST PLATE

- ADD 2 SPOONS OF SEDIMENT INTO EACH WELL
- STRIKE OFF THE EXCESSIVE SEDIMENT FROM THE SPOON WITH THE PLASTIC SPATULA
- TRANSFER SEDIMENT INTO THE CUPS BY USING THE TIP OF THE SPATULA



27

- TRANSFER THE ALGAL FOOD SUSPENSION INTO A BEAKER
- VERY GENTLY ADD 2 ML SUSPENSION INTO EACH WELL



FILL THE LID OF THE HATCHING
PETRI DISH WITH 10 ML STANDARD
FRESHWATER



TRANSFER, WITH THE GLASS
MICROPIPETTE, A PART OF THE
OSTRACOD NEONATES FROM THE
HATCHING PETRI DISH INTO THE LID

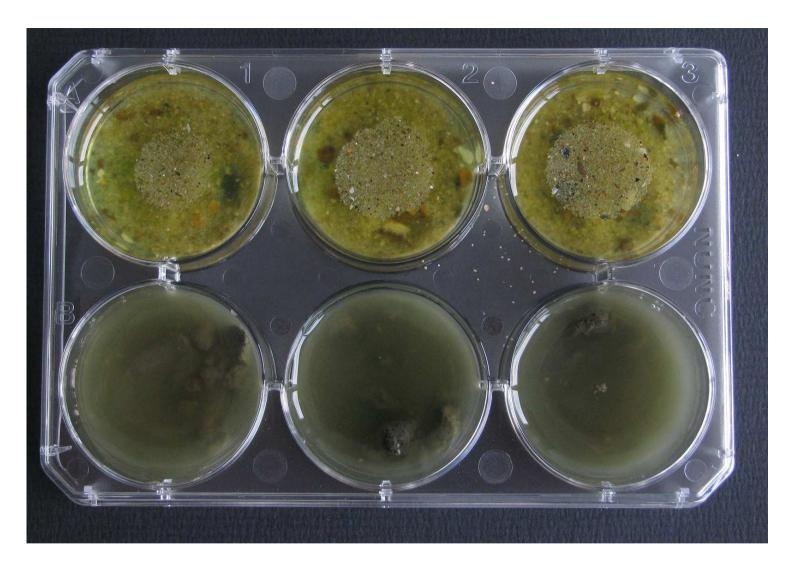








- COVER THE MULTIWELL WITH A PIECE OF PARAFILM
- PUT THE LID ON TOP
- PUT THE MULTIWELL PLATE IN THE INCUBATOR AT 25 °C, IN DARKNESS, FOR 6 DAYS



32

SCORING OF THE TEST

TRANSFER OF THE OSTRACODS INTO A PETRI DISH





A. SCORING OF THE REFERENCE SEDIMENT

- SUCK UP THE SEDIMENT SUSPENSION WITH A "LARGE MOUTH" MICROPIPETTE
- TRANSFER IT INTO THE MICROSIEVE



34

- GENTLY RINSE THE CONTENTS OF THE MICROSIEVE UNTIL ALL THE FINE SEDIMENTS ARE WASHED OUT
- PROCEED FURTHER WITH THE STEPWISE TRANSFER OF THE SEDIMENT TO THE MICROSIEVE FOLLOWED BY RINSING,

 TILL MOST OF THE SEDIMENT HAS BEEN TRANSFERRED



- ADD A FEW ML STANDARD FRESHWATER TO THE CUP
- MIX IT WITH THE REMAINING SEDIMENT
- TRANSFER IT TO THE MICROSIEVE FOR RINSING.
- REPEAT THIS OPERATION,
 TO MAKE SURE THAT ALL THE SEDIMENT
 AND OSTRACODS HAS BEEN TRANSFERRED



36

TURN THE MICROSIEVE UPSIDE DOWN AND RINSE THE CONTENTS INTO A
PETRI DISH WITH STANDARD FRESHWATER



B. SCORING OF THE TEST SEDIMENT

REPEAT THE PROCEDURE PRESCRIBED FROM N° 32 TO 35 FOR REMOVING THE OSTRACODS FROM THE SEDIMENT TEST PLATE

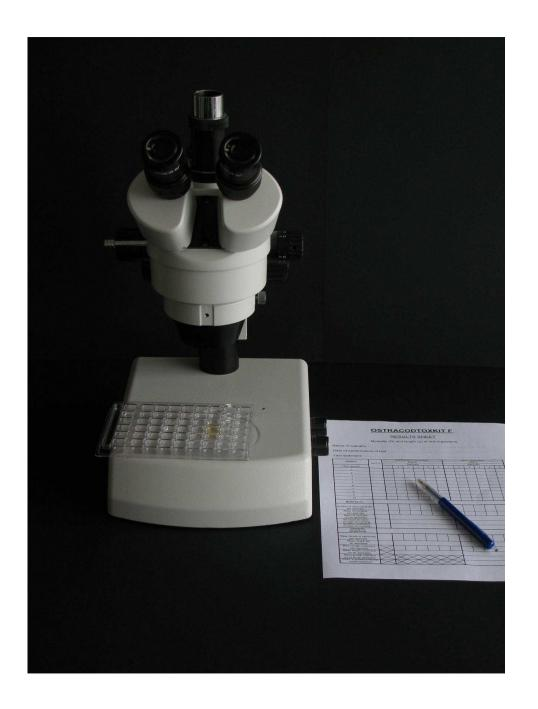




SCORING OF THE RESULTS

A. MORTALITY SCORING

PICK UP ALL THE LIVE OSTRACODS WITH A GLASS MICROPIPETTE AND TRANSFER THEM INTO ONE CUP OF THE MULTIWELL PLATE FOR "LENGTH MEASUREMENT"




SCORE THE NUMBER OF LIVE
OSTRACODS RESPECTIVELY FOUND
IN THE REFERENCE AND TEST
SEDIMENT ON THE "RESULTS SHEET"



B. LENGTH MEASUREMENT

IN SAMPLES IN WHICH THE MORTALITY IS LOWER THAN 30%, A SECOND SUBLETHAL EFFECT CRITERION (GROWTH INHIBITION) SHOW THE TOXICITY OF SEDIMENTS

AFTER THE LIVE OSTRACODS OF ALL
THE TEST CUPS HAVE BEEN TRANSFERRED
ADD ONE DROP OF LUGOL FIXATIVE TO
EACH OF THESE CUPS



- WAIT UNTIL THE OSTRACODS ARE IMMOBILE
- MEASURE THEIR LENGTH FOLLWING THE PROCEDURE INDICATED IN N° 13 & 14

OSTRACODTOXKIT F

RESULTS SHEET

Mortality (D) and length (µ) of test organisms

| Name of operator : TAMING | 24. RIK |
|-------------------------------|------------|
| Date of performance of test : | 16/07/2002 |
| (212) | 241.4 |

| | | | REFERENCE SEDIMENT | | | | | | TEST SEDIMENT | | | | | |
|--|-------------------------|--------|--------------------|--------|-------|-------|--------|--------------------|---------------|--------|------|---------|------|--|
| LENGTH | DAYO | DAY 6 | | | | | | DAY 6 Replicate | | | | | | |
| | DAY 0 | | | Rep | icate | | | 100 | | | | | 1000 | |
| Test organism | | 1 | 2 | 3 | 4 | 5 | 6 | 1 | 2 | 3 | 4 | 5 | 6 | |
| 1 | 200 | 1100 | 1100 | 1100 | 1100 | 1000 | 1100 | 850 | 150 | 800 | 150 | 800 | 150 | |
| 2 | 200 | 1100 | 1100 | 1000 | 1100 | 1000 | 1100 | 850 | 850 | 800 | 800 | 800 | 850 | |
| 3 | 200 | 1100 | 1000 | 1000 | 1000 | 1000 | 1100 | 850 | 600 | 800 | 800 | 100 | 700 | |
| 4 | 200 | 1100 | 1000 | 1000 | 1000 | 1000 | 1000 | 850 | 600 | 800 | 800 | 700 | 70 | |
| 5 | 200 | 1000 | 1000 | 1000 | 950 | 1000 | 1000 | 850 | 600 | 650 | 750 | 700 | 600 | |
| 6 | 200 | 1000 | 950 | 1000 | 950 | 950 | 900 | 150 | 600 | 650 | 700 | 700 | 600 | |
| 7 | 200 | 1000 | 950 | 900 | 950 | 950 | 900 | 650 | 600 | 650 | 700 | 700 | 550 | |
| 8 | 200 | 900 | 900 | 900 | 850 | 950 | 850 | 500 | 600 | 600 | 650 | 650 | 55 | |
| 9 | 200 | 200 | 900 | 900 | 950 | 900 | 850 | 500 | М | 600 | 650 | 650 | M | |
| 10 | 200 | 900 | 850 | M | 850 | 900 | M | 500 | M | 550 | 550 | 600 | M | |
| | 200 | 300 | 030 | - | 030 | 300 | | | | | | | | |
| MORTALITY | | | | 4 5 10 | | | | | - Nes-I | _ | | | | |
| Number of dead ostracods per replicate | | 0 | 0 | 1 | 0 | 0 | 1 | 0 | 2 | 0 | 0 | 0 | 2 | |
| Mean % mortality | | | | | | Ball | THE ST | 1 | | | | | | |
| per replicate Mean % mortality | | | | | | | | | | | | | | |
| for all replicates | | | | | | | | | | | | | | |
| Standard deviation | To State | 100 | 1960 | BUE | | 100 | -100 | | | DE THE | | BALL OF | 31 | |
| of mean % mortality | | | | | | i Air | | | | | 1000 | | | |
| Variation coefficient | - | Party. | Sin | | B. 1 | | | | | | | | | |
| of mean % mortality | 1100 | | | F-115 | 196 | -300 | | 200 | | - 94-1 | | | | |
| GROWTH | 1 3 | | | | | | | | | | | | | |
| INHIBITION | | | | 100 | | | | | | | | _ | | |
| Mean length of ostracods | | | | | | | | | 13 | | | | | |
| per replicate | | BIR | | | | 1 | 18.5% | | | | 100 | 1000 | | |
| Mean length for | MARIE | | | | | | | THE REAL PROPERTY. | | A P | - | - | 403 | |
| all replicates Mean length increment | | | | | | _ | | | - | | 1 | | | |
| per replicate | X | 100 | | 1 | | 130 | | A SUL | | | | 1 | | |
| Mean length increment | $\langle \cdot \rangle$ | | | | | | | | - | | _ | | | |
| for all replicates | \times | | | | | | | | | | | | | |
| Mean growth inhibition | $\langle \cdot \rangle$ | | 7 | ~ | \ | ~ | ~ | | | W 191 | | | 1 | |
| (in µ) for all replicates | X | X | X | X | X | X | X | | | | | | | |
| wean % growth inhibition | | | | | | | | | 147 | 1011 | | | - | |
| in test sediment | / | // | /\ | / | / | / | / | Ball In | | | | | | |

42

- SCORE THE LENTGH RESULTS ON THE "RESULTS SHEET"
- PERFORM THE DATA TREATMENT OF THE RESULTS WITH AN APPROPRIATE PROGRAM